

Summer Boating Safety Tips Social Media Posts

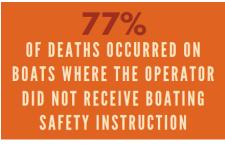
- Use #SafeBoatingTips when sharing these messages.
- Before you hit the water, make sure you have successfully completed these tasks.



• Don't let a BUI sink a good time. #OperationDryWater #staysober #SafeBoatingTips



 Taking a boating safety course can remind you of the serious hazards associated with boating. #SafeBoatingTips



• Don't become another statistic. Safe boating is smart boating. #SafeBoatingTips



• Always be aware of your surroundings. #SafeBoatingTips



Always be aware of your surroundings while boating. Operate your boat at a safe speed, stay alert and avoid large vessels and other boats that can be restricted in their ability to stop or turn.

2

 Emergency Boating Kits should be on board every vessel. Do not forget to get yours from your local outdoor retailer.



• An unmanned, out of control boat may circle ejected occupants, often running them over. Wear an engine cut-off device! #SafeBoatingTips

ENGINE CUT-OFF DEVICE

Wearing an engine cut-off switch lanyard or wireless engine cut-off device will shut the engine down if the operator is ejected or falls overboard. It may also prevent you from being run over by your own boat.

• Throwable devices include buoyant cushions, ring buoys, and horseshoe buoys. These throwable devices should be USCG approved.

THROWABLE FLOTATION AIDS A throwable device should be readily available to the operator of the boat in case a person

accidentally goes overboard. It is designed to be thrown to a person in the water who should grasp and hold it until rescued.

• Remember to follow all buoys and navigation aids on the water.



Everyone should enjoy boating and spending time on the water. Following these tips will go a long way toward a safe summer of boating.

• Always stay safe while on the water by following these safety tips! #SafeBoatingTips




• Bring water for everyone onboard the boat. Boating takes place during the warmer months of the year & it is vital to stay hydrated.



 Vessel Safety checks are free of charge, and you will have the chance to receive helpful recommendations and boating safety tips.



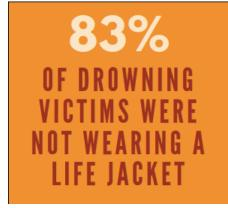
• Always make sure your instrument lights are working so that you don't miss important maintenance checks. #SafeBoatingTips



- Don't let a hot day ruin your engine. Always check the engine oil and coolant levels to prevent damage to the engine. #SafeBoatingTips
- Always check the weather prior to leaving shore. It is better to postpone a boating trip than to become a victim of the weather.

lt is very important to be informed of the weather and potential	1
storm warnings before you head out on the water. Not only can poor weather spoil a trip, but it can also	
cause an emergency situation out on the water.	

- Be sure to designate an assistant Skipper! Always have more than one person onboard capable of navigating the vessel. #SafeBoatingTips
- Always explain the location and use of all life jackets to passengers that may be new to the boat. #SafeBoatingTips



• Before you go boating: take a safe boating course, receive a free vessel safety check and go over your boat safety checklist. #SafeBoatingTips

Make sure your vessel is fully equipped with visual distress signals. #SafeBoatingTips



and electric distress lights are an essential part of boater safety. Always make sure to check the condition of these devices before you leave shore.

• Make sure your sound producing device can be audible from one-half mile.



• Never get lost. Make sure you have an Emergency Position Indicating Radio Beacon (EPIRB) or a Personal Locator Beacon (PLB). #SafeBoatingTips



to alert search and rescue services. Two of the most common devices include Emergency Position Indicating Radio Beacon (EPIRB) or Personal Locator Beacon (PLB).

> Don't forget to use #SafeBoatingTips when sharing these messages.